

MLZ2012A1R0WTD25









Applications	Automotive Grade	
Feature	AEC-Q200 AEC-Q200	
	Multilayer	
	Shield Magnetic Shield	
	Ferrite Core Ferrite Core	
Series	MLZ	
Status	Production	



	Size	
Length(L)	2.00mm ±0.20mm	
Width(W)	1.25mm ±0.20mm	
Thickness(T)	0.85mm ±0.20mm	
Recommended Land Pattern (A)	0.80mm Nom.	
Recommended Land Pattern (B)	1.00mm Nom.	
Recommended Land Pattern (C)	1.20mm Nom.	

Electrical Characteristics		
Inductance	1μH ±20% at 10MHz	
Rated Current (L Change) [Typ.]		
Rated Current (L Change) [Max.]	280mA (50% Down)	
Rated Current (Temperature Rise) [Typ.]	900mA (20°C Rise)	
Rated Current (Temperature Rise) [Max.]	280mA (20°C Rise)	
DC Resistance [Typ.]	100mΩ	
DC Resistance [Max.]	130mΩ	
Self Resonant Frequency [Min.]		
Self Resonant Frequency [Typ.]		
Q [Min.]		
Q [Typ.]		

Other				
Operating Temp. Range (Including Self-Temp. Rise)	-55 to 125°C			
	Flow			
Soldering Method	Reflow			
	Iron Soldering			
AEC-Q200	Yes			
Packing	Punched (Paper)Taping [180mm Reel]			
Package Quantity	4000pcs			
Weight are for reference only and show exemplary products.	0.01g			

! This PDF document was created based on the data listed on the TDK Corporation website.

! All specifications are subject to change without notice.



MLZ2012A1R0WTD25

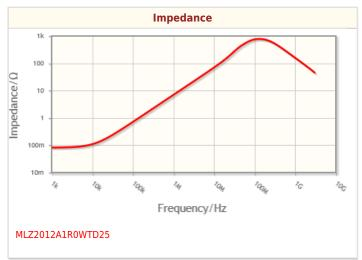


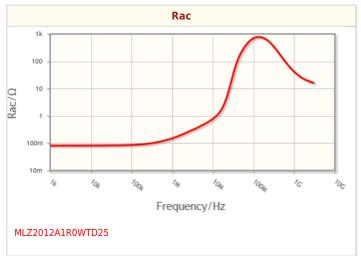


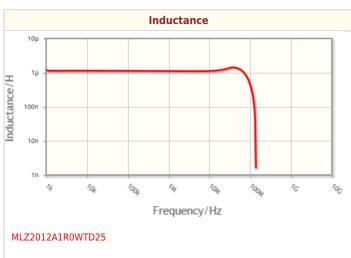


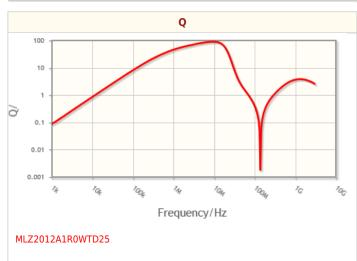


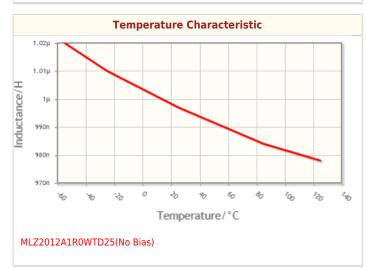
Characteristic Graphs(This is reference data, and does not guarantee the products characteristics.)

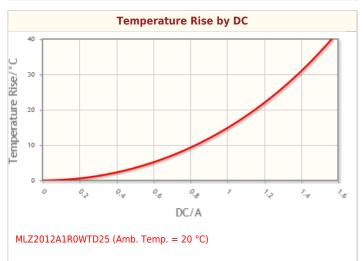












[!] Images are for reference only and show exemplary products.

[!] This PDF document was created based on the data listed on the TDK Corporation website.

[!] All specifications are subject to change without notice.



MLZ2012A1R0WTD25










Associated Images



[!] Images are for reference only and show exemplary products. ! This PDF document was created based on the data listed on the TDK Corporation website.

[!] All specifications are subject to change without notice.